



#### **APPLICATION**

The LED light fitting type FLX 310 LED is intended for use in places with an explosive gas and dust atmosphere. The light fitting is designed for use in the industrial areas and facilities, indoor and outdoor spaces.

Hazardous zones: 1, 2, 21, 22.

#### CONSTRUCTION

Housing: corrosion resistant grey polyurethanes painted aluminium, color RAL 7000 Diffuser: borosilicate glass tube Gasket: Silicon

The light fitting is normally supplied with three LED linear sources, two entries M20 and wall/sealing mounting set.

## **TECHNICAL DATA**

Certificate:	Certification in progress
Marking:	<b>C €</b> 0722
Apparatus category:	II 2GD
Marking of explosion protection:	<ul> <li>⟨Ex⟩ Ex d e IIC T6 Gb</li> <li>⟨Ex⟩ Ex tb IIIC T80°C Db</li> </ul>
Ambient temperature:	$-20^{\circ}C \le T_a \le +50^{\circ}C$
Degree of protection:	IP 66 category 1
Resistance to shock:	IK 08
Protection class :	I (protective earthing)
Rated voltage:	220-240 V 110V on request
Frequency:	50-60 Hz
Power factor:	λ=0,99
Rated power:	3x 10W
Lumen output:	3000 lm
Maximum number of light fitings connection in line	Suitable for linear lighting up to 20 modules
Connecting terminals:	L1, L2, L3, N, PE - max. 2,5 mm <sup>2</sup> PE for outside earthing max. 2 x 6 mm <sup>2</sup>
Cable entry:	2 x M20, according to EN 60079-1, ISO 965-1, ISO 965-3 or 2 x 3/4"NPT, according to ANSI/ASME B1.20.1 or 2 x M20, with one Ex d plugs and one adapter type ADP 03/24, for cable $\phi$ 6-15 mm
Through wiring:	With two Ex d e adapter ADP 03/24 - 4 x 2,5 mm <sup>2</sup> , max. 16 A,
Weight:	7 kg
Packing:	The packing contains: 1 pcs 540x230x200 mm

6.4



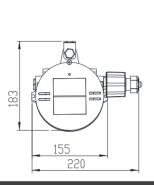
**C €**0722

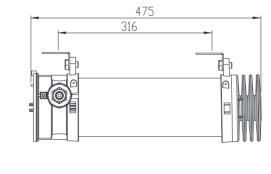


# MODEL CODE

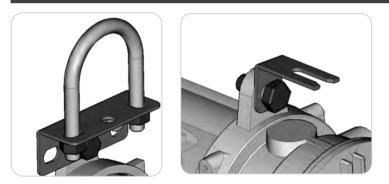
ТҮРЕ	WATTAGE	LUMINOUS FLUX [Im] t <sub>amb</sub> =25°C	AMBIENT TEMP.	CRI The color rendering index	CCT (Correlated color temperature) [K]
FLX 310 LED	3x 10W	3x 1010	-20°C ÷ 40°C	>80	4000

DIMENSION DRAWING (all dimensions in mm)





# MOUNTING



Pendant, on pipe, wall, ceiling mounting Operates in any position.

## SPARE PARTS AND ACCESSORIES

SKETCH	DESCRIPTION	CODE	SKETCH	DESCRIPTION	CODE
$\bigcirc$	Cover gasket FLX	FLX10-120		Ex d cable gland SPU 20	SPU 20
	Base plate FLX 310	FLX LED10-310		Ex d plug M20	SPC 20
	Protective grid FLX set	FLX 20-140	A COL	FLX Wall / ceiling mounting set	FLX 20-170
	External reflector FLX	FLX 20-150		FLX Pipe mounting set	FLX 20-180
	Junction box ADP 24	ADP10-160			